



A Cerba Research Company

# A Global CRO's Perspective to Infectious Disease Prevention and Control

Lessons learned for the next pandemic

Ivo Ploemen, PhD, MBA

**Business Development & Strategy** 

## Cerba Research and Viroclinics-DDL





 A Global Contract Research Organization with more than 50 years of Specialty Diagnostic and Laboratory Services.

• Specialty Services in Virology & Immunology through its specialty BU Viroclinics-DDL.

One Stop Shop combining Routine and Specialty testing.

• Ranging from pre-clinical testing to support of Phase III studies and Global Logistics.



# Our Global Footprint

### A Network of Excellence

- Research & Partner labs
- Pre-Processing labs

### USA:

#### New York

Routine, Genetics/NGS, Molecular Biology, IVD, Flow Cytometry, Bioanalytical Lab/PK, Histopathology/IHC, Virology

#### China:

#### Shanghai

Routine, Genetics/NGS, Molecular Biology, Flow Cytometry, Bioanalytical Lab/PK, Histopathology/IHC

#### France:

#### Paris & Montpellier

Genetics/NGS, Molecular Biology, IVD, Flow Cytometry, Histopathology/IHC, Virology, Microbiology, Pre-clinical, Biorepository

#### Taiwan:

#### Taipei

Routine, Genetics/NGS, Flow Cytometry, Histopathology/IHC Lab/PK,, Histopathology/IHC

#### South Africa:

#### Johannesburg, Durban, Cape Town

Routine, Genetics/NGS, Molecular Biology, Flow Cytometry, Histopathology/IHC, Virology, Microbiology, BSL3, Biorepository, PBMC

#### Australia:

#### Sydney

Routine, Molecular Biology, Flow Cytometry, Virology

#### Belgium:

#### Ghent

Routine, Molecular Biology, Bioanalytical Lab, Flow Cytometry, Microbiology

#### The Netherlands:

#### Rotterdam, Rijswijk & Schaijk

BSL3, Pre-clinical, Molecular Biology, Genetics/NGS, Pathology, Virology







# Outline of the presentation

**Preclinical Animal Models** 

Specialty Testing in Support of Clinical Development

**Global Logistics** 

Lessons Learned for next Pandemic

Preclinical Model Development and Infectious Diseases Expertise





## **Preclinical Expertise and Capabilities**

- 1600 m<sup>2</sup> preclinical facility in Schaijk, the Netherlands
- SPF, Conventional, BSL2 and BSL3(+)
- Wide Range of different preclinical animal models (including mice, cotton rats, ferrets, hamster, rabbits etc.)
- Solutions for any kind of experimental set up: challenge and transmission studies

### **Viral Targets**

H7N9 A/Influenza
H5N1 A/Influenza
(p)H1N1 A/Influenza
H3N2 A/Influenza
B/Influenza
...and more

RSV (A and B)
hMPV
MERS Coronavirus
SARS-CoV
SARS-CoV-2
Varicella Zoster
Virus
...and more

Measles Virus
Dengue Virus
Monkeypox Virus
Rabies Virus
Polio Virises
...and more

## Type of research

Vaccine Efficacy

Passive Immunization

Immunogenicity

Pharmaco Kinetics

Immunopathology

Pathogenicity

Antiviral Therapy

Antiviral Prophylaxis

Safety

Drug Delivery

Resistance / Mutants

Transmission

...(more)

### **Read Outs**

Virus Titers

Virus Copies

Antibody

CMI

Genomics

Pathology

Histopathology

Mortality

Clinical Signs

Imaging

...(more)



# SARS-CoV-2 Model Development Timelines





Feb
2020 Stock available for model development



# First efficacy experiment

Ad26.COV2.S-elicited immunity protects against G614 spike variant SARS-CoV-2 infection in Syrian hamsters and does not enhance respiratory disease in challenged animals with breakthrough infection after sub-optimal vaccine



# Matching Each Pathogen to the right Animal Model



SARS-CoV-1 & Avian influenza



**MERS** 



SARS-CoV-2 (VoC)



RSV



Polio - TgPVR21

Cross-Protection against Lethal H5N1 Challenge in Ferrets with an Adjuvanted Pandemic Influenza Vaccine

AS03-adjuvanted H7N9 inactivated split virion vaccines induce cross-reactive and protective responses in ferrets

Supporting Clinical Trials in Infectious Diseases with a One Stop Shop Solution.

Combining routine and specialty testing in support of clinical trials





# Infectious Diseases Highlights Harmonized With Our Virology Center Of Excellence



~600

ID trials since 2018



~250

COVID-19 trials



90%+

Trials include Specialty Testing



V-DDL

Virology center of excellence

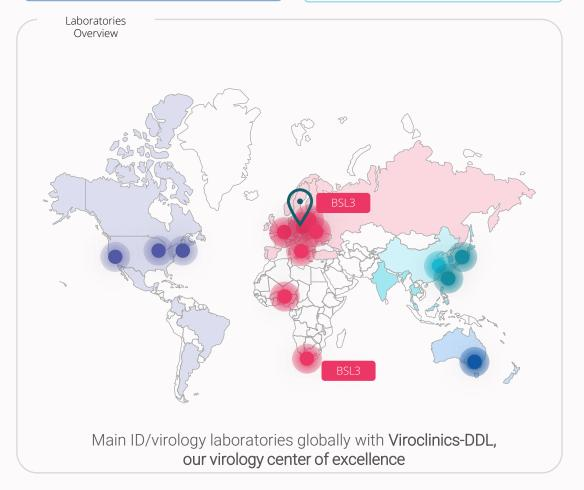
**ID Indications Overview** 

### COVID-19

Avian Influenza, HCV, HBV, Influenza, RSV,
Dengue virus, Chikungunya Virus,
Pulmonary aspergillosis
SARS-CoV-1, MERS
C difficile, Tuberculosis. And more...

#### Interesting Facts

- ✓ Part of operation Warp Speed
- ✓ NIH contract
- ✓ Not for profit organisations & Government
- ✓ Vaccine trials conducted in Africa
- ✓ CEPI Central Lab Network
- ✓ Mutiple Phase II and III studies
- ✓ Patient identification supporting clinical research, RWE and Epidemiological studies



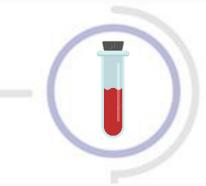


## A One-Stop Shop for ID Trial - SARS-CoV-2 example



## Genomics

Microbiome
Metagenome
TCR / BCR Seq
qPCR/ddPCR
Illumina Covid Seq
SARS-CoV-2 RT-PCR
NGS/WGS/WES
RNA-Seq
Single-cell Seq



## Routine/Safety

Serology
Virology testing
Sr calprotectin
Anti-IFN alpha-2
Hematology
Biochemistry
Coagulation
Urinalysis
Pregnancy test
Lipase
Amylase
Thyroid function



## LBAs / CBAs / VNAs

ELISA
ELLA
MSD
SARS-CoV-2 specific
nAb
Multiplex cytokine
profiling (37-plex)
MSD
50+ ligand binding
assays



FCM
NGF Cytek Aurora is here
Intracellular cytokine
detection by FCM
Immunophenotyping
Collection & processing of
PBMCs
ELISpot assays



Biomarker analysis & immune profiling
Multiplex/Simplex IHC 250+
biomarkers/protocols
Full histopath service
NanoString®, FISH, ISH


Specialty testing SARS-CoV-2 Serology and Virology





# ViroSpot-based assays for measuring virus titer, virus neutralization, and inhibition of virus replication

Cell-based assays for enumerating virus-infected cells:
 Infected cells are detected via a virus specific mAb



 Automated detection and counting of virus-infected cells using CTL ELISpot reader (GLP and 21CFR part 11 compliant software)

Virus-specific mAl

## Major advantage:

This type of assays use the wild type viruses  $\rightarrow$  golden standard; no virus pseudoparticles or other surrogate systems needed



# ViroSpot-based assays for SARS-CoV-2

- Virus titration (titer: TCID50/mL)
  - Validated for nasopharyngeal (NP) swabs
  - Validated range: Virus titer 1.5 5.9 Log10 TCID50/mL
- Neutralization assay (titer: MNA50/80) for testing serum and mAbs
  - Validated for SARS-CoV-2 Wuhan and all VoC
  - Validated range: MNA80 titer 21 3,972
  - Capacity: currently 1000 samples/week, scalable if needed
- Antiviral assays (IC50)
  - SARS-CoV-2 Wuhan, VoC
  - Capacity: high (depending on assay design)

## Other assays for SARS-CoV-2

- ELISA (titer or Elisa Unit (EU)/mL)
- MesoScaleDiagnostics (MSD) platform
  - several V-plex and S-plex SARS-CoV-2 Panels and V-plex Respiratory Panel 1 (for the detection of 6 respiratory disease antigens)
- Cytotoxicity assays (LDH release, WST-8, Cell Titer-Glow)

Specialty testing SARS-CoV-2 CMI (ELISPOT and FCS)





## **ELISpot On Demand**

- The ELISpot assay is a highly sensitive immunoassay for the quantification of antigen-specific B and T cells secreting signature molecules (e.g. cytokines and antibodies) at single cell level.
- ELISpot can be used for defining the quality of the immune responses (e.g., Th1/Th2/Th17; Ig isotypes)
- To measure circulating ASCs and antigen-specific B cell memory
- Enzymatic- or fluorescence-based ELISpot
- Automated High-throughput analysis
- Assays are qualified for phase 1 and 2 clinical studies

# Spots represent the 'footprints' of secreting cells



Cytokine secreting cells (T cells)



Antibody secreting cells (B cells)

## **ELISPOT / FLUOROSPOT Assay**

Based on the commercial kits from CTL (Cellular Technology Limited).

Read-out by CTL UV X Analyzer and ImmunoSpot® software.

Assays have been qualified for phase 1 and phase 2 studies.

# Multicolor flow cytometric analyses of SARS-CoV-2 specific T lymphocytes

## Phenotype

- T cells subsets (e.g., CD4+, CD8+ T cells, Tregs, T follicular helper cells)
- Differentiation subsets (e.g., Naïve vs memory subsets)
- Activation markers (to identify antigen-specific responding cells)

Effector functions (Intracellular cytokine staining)

- Cytokines (IL-4/IL-6/IL-2/TNF-a/IFN-g)
- Chemokines
- Cytotoxicity (e.g., Granzyme B)

On demand panel design

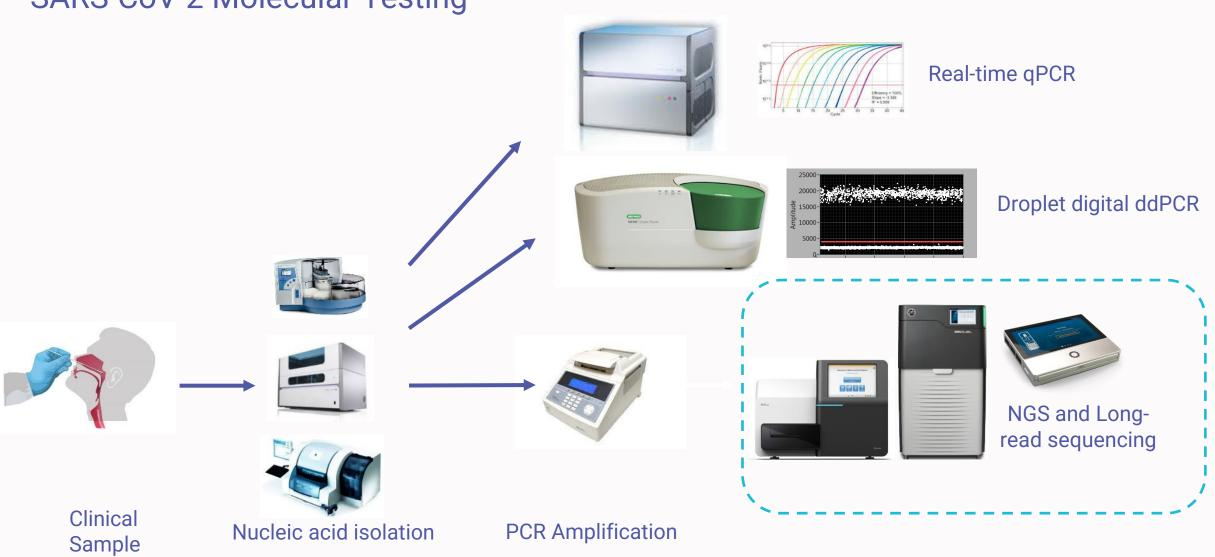


# Specialty testing SARS-CoV-2 Genomics





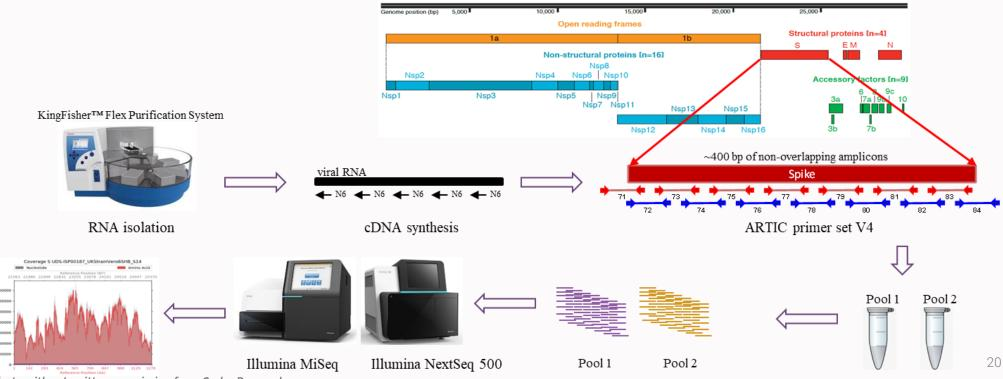
# SARS-CoV-2 Molecular Testing





## SARS-CoV-2 sequencing

- Sequencing of SARS-CoV-2 has been used to monitor circulating strains (lineage analysis), detect resistant variants for antiviral therapy and characterize breakthrough infections in vaccine studies
- Targets developed at the beginning of the pandemic:
  - Whole genome
  - Spike
  - RdRP
  - Nsp12



SARS-CoV-2 Genome

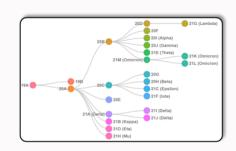


## NGS Sequencing Data Flow: From Big Data To FDA Submission



SARS-CoV-2 Classification

- Pangolin (Lineages)
- Nextclade (Clades)



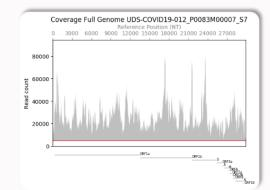
**GGTACAAACCA** 

Substitutions (A23403G)

Insertions (21990.1T)

C223DEL @ 43%

Deletions (A21766DEL)



#### Consensus seq

>Sample14 **ATTACCGGTTT** ATACCTTCCCA GGTACAATCC

**Submitting Next Generation Sequencing Data to** the Division of Antiviral Products Guidance for **Industry Technical Specifications Document** 

Senter for Biologics Evaluation and Research Center for Devices and Radiological Health.



Charles Hadley S. King IV a,b, Jonathon Keeney a, Nuria Guimera S, Souvik Das S, Michiel Weber , Brian Fochtman , Mark O. Walderhaug , Sneh Talwar , Janisha A. Patel<sup>a</sup>, Raja Mazumder<sup>a,b</sup>, Eric F. Donaldson<sup>d</sup>

- <sup>a</sup>The Department of Biochemistry & Molecular Medicine, The George Washington University Medical Center, Washington, DC 20037, USA
- <sup>b</sup>The McCormick Genomic and Proteomic Center, The George Washington University, Washington, DC 20037, USA <sup>c</sup>DDL Diagnostic Laboratory, 2288 ER Rijswijk, the Netherlands
- d US Food and Drug Administration, Silver Spring, MD 20993, USA

# Global Capabilities in CTO PBMC Isolation & Processing





# Global and expertised Capabilities In Clinical Trial Operations













## **Support of global studies**

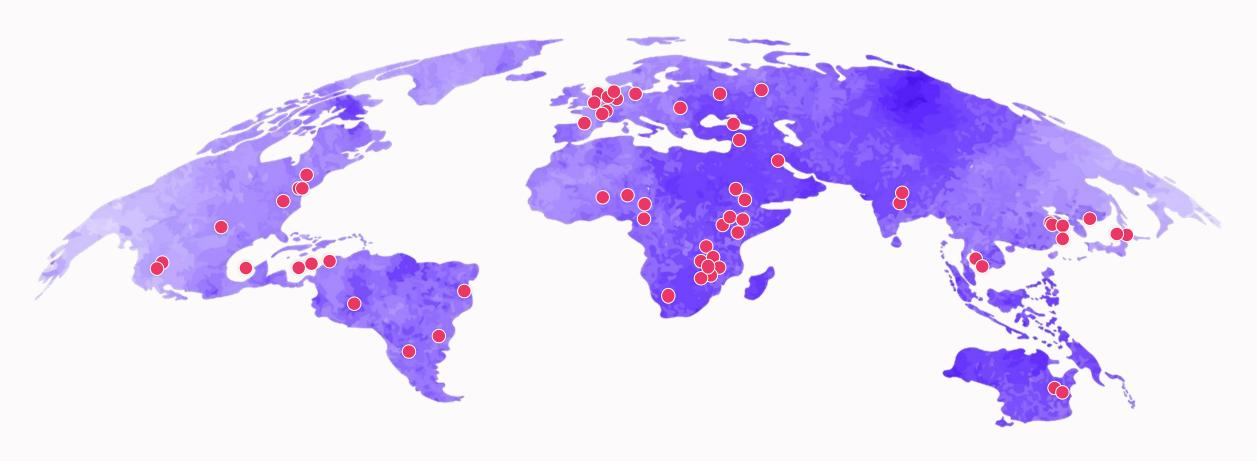
- Global logistic planning & support
- Customized design of sample kits pes study and visits
- Building sample kit and (translating) lab manuals
- Pro-active and prospective reconciliation
- Contingency planning

- In-house biomedical products department
- Sample storage / Biobank
- PBMC isolation & processing
- Database management with QA and QC
- 24/7 helpdesk

## **PBMC Processing Capability & Expertise**

45 processing labs in America, Europe, Africa, Asia, and Australia

- > Premium Logistics
- > High Quality Standards
- > Extensive Network
- > Standardized SOP



- Diagnostic kits
- Clinical trial kits
- IVD directive 97/78/CE
- All classes
- Annex IIa and IIb (high risk, Notified Body-involvement)
- Annex III (self-certifying)
- Prepared for the new IVD directive
- Customized kits
- Prelabeled kits & Forms

# **Our Services**

Production of 135.000 Kits Annually







# Cerba Research and Viroclinics-DDL

A Global One stop Shop Solution Combining Routine and Specialty testing in ID





# Lessons learned and preparation for the next Pandemic

We deploy an expert global team who can utilise their experience, their knowledge and the best technologies available to accelerate clinical trials to ultimately reduce the burden of infectious disease

## **Technology & Infrastructure**

BSL3 & BSL2 facilities

Largest global PBMC & processing lab network across 5 continents

Expertise in building bespoke virology test kits

Certified and qualified labs for animal studies and sample analyses

## Science and knowhow

Certifications and permits in place – Coronavirus Animal models permits (SARS-1, MERS).

Readily available platforms and (animal) models -HPAI

Virospot assay broadly applicable, same primary Ab for CovS. Suited for (HP)AI

One stop shop: Same assay platforms preclinical and clinical studies if opportune

## People & network

Scientist to scientist communication

Trained and certified team

Access to newest clinical isolates

Access to university insights (susceptibility SARS-2 VoC in animal models)

Access to serum (low-mid-high responders)





# A Global CRO's Perspective to Infectious Disease Prevention and Control

Prepared for the next pandemic

# Thank you!

Contact:

ivo.ploemen@cerbaresearch.com

+31-682507959

